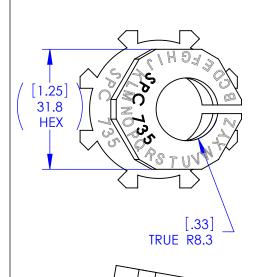
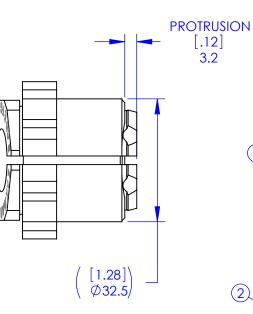
ITEN	МG	QTY		DESCRIPTION	7351 A	sse	mbly, Truck Sleeve - Adjustable		
1		1	7352	Sleeve, Adjustable - Inner half	DATE	REV	REVISION COMMENTS	BY	ECN
2		1	7353	Sleeve, Adjustable - Outer half					0
	•			•	08/26/03		NHA 24120 was 735		0
NC	NOTES: NOTES					В	Updated Sht. Blk; Part converted from 2D to 3D; Notes removed; views altered and iso-view added; some tol changes.	RAH	1080

[.12] 3.2

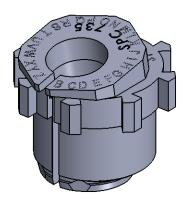
Press item 1 into item 2 wtih slots aligned +/- 2° and until fully engaged with protrusion dimension shown. 1.

This drawing may be used for Receiving Inspection





(1)



DELIVERED STATE

State	Specialty Products Compa Longmont, Colorado USA • www.specprod								
	PROPRIETARY AND CONFIDENTIAL	DO NOT SCALE DRAWING CONFORMS TO ASMEY 14.5MI 1994 DRAWN: RAH MATERIAL: See Components							
	ENT CONTAINS PROPRIETARY INFORMATION WHICH SHALL NOT DUCED, TRANSFERRED TO OTHER DOCUMENTS, DISCLOSED TO		Rev. B						
	SED FOR MANUFACTURING, OR ANY OTHER PURPOSE WITHOUT RITTEN PERMISSION FROM SPECIALTY PRODUCTS COMPANY		SHEET 1 of 1						

([.71]) (18.0)